national average Dickenson County, VA

Poverty Status

percentage living below poverty level

> children 18% 30% adults 12% 23%

elderly 9% 19%

overall

13% 23%

Disability Status

percentage disabled

children

4% 6%

adults

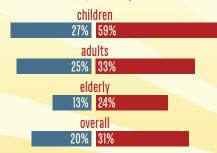
10% 32%

elderly

34% 53%

overall 13% 31%

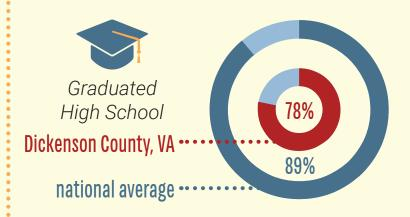
of those disabled, percentage living below poverty level

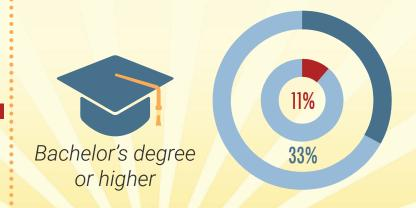


4532 Bristol Highway, Johnson City, TN 37601 (423) 854-8800 www.ASPhome.org



Education





population: 14,031

Dickenson County, VA

poverty rate: 23% children below poverty line: 30%

source: U.S. Census Bureau



homes without heat source



homes without full kitchen

20

43

37

number of homes valued below \$50,000: 1217

homes using coal: **26**

homes using wood: 200

homes using solar: $\mathbf{0}$

Life Expectancy (years)

77 73

national average

Dickenson County, VA

Employment

for those in poverty, in the past 12 months:

worked full time

worked part time

did not work



commuting characteristics:

work in county

work out of county

work out of state



mean commute time: 26 minutes

employment by industry:

Health Care and Social Assistance Public Administratior

689

646

Retail Trade

